

# FUTURE JOURNAL OF PHARMACEUTICALS AND HEALTH SCIENCES

Published by Pharma Springs Publication

Journal Home Page: https://pharmasprings.com/fjphs

# In-Vitro Anthelmintic Activity of Hydroalcoholic Extract of Leaves of Hemerocallis littoralis

Lalitha Chembeti<sup>\*1</sup>, Kudipudi Harinadha Baba<sup>2</sup>, Jagadeesh N<sup>3</sup>, Siva Prasad Reddy P<sup>3</sup>, Keerthana S<sup>3</sup>, Amrin Taj SK<sup>3</sup>, Hima Prathyusha T<sup>3</sup>

- <sup>1</sup>Department of Pharmaceutical Chemistry, Narayana Pharmacy College, Chinthareddy Palem, Nellore 524003, Andhra Pradesh, India
- <sup>2</sup>Department of Pharmaceutical Analysis, Narayana Pharmacy College, Chinthareddy Palem, Nellore 524 003, Andhra Pradesh, India
- <sup>3</sup>Narayana Pharmacy College, Chinthareddy Palem, Nellore 524003, Andhra Pradesh, India

# *Article History:*

#### **ABSTRACT**



Received on: 05 Jun 2023 Revised on: 18 Jun 2023 Accepted on: 19 Jun 2023

Keywords:

Anthelmintic, Hymenocallis littorals, Albendazole, Pheritima Posthuma Helminths have been intestinal parasites, which are the most typical bacterial infections. Like living beings through emerging economies, they usually generate a worldwide disease burden a certain outstrips better-known circumstances, including malaria and tuberculosis. Anthelmintics are the drug used to eliminate and live this same variety of intestinal parasitic parasite organisms from the gastrointestinal and epithelium like humans and other mammals. These same anthelminthic actions like hydroethanolic leaf extract like Hymenocallis malicious code to alter computers have been analyzed through elderly Indian earthworms (peridia post human). This ended up finding that now the hydroethanolic extricate like Hymenocallis malicious code to change the laptop decided to show anthelminthic actions at an intensity like 20 mg/ml, 40 mg/ml, and 80 mg/ml of each. This same compared with the standard had been Albendazole (20 mg/ml).

\*Corresponding Author Name: Lalitha Chembeti Phone: +91 7013603443

Email: lalithachembeti@gmail.com

eISSN: 2583-116X pISSN:

DOI: https://doi.org/10.26452/fjphs.v3i3.473



Production and Hosted by

Pharmasprings.com © 2023 | All rights reserved.

# **INTRODUCTION**

These helminthic infections are among the most widespread human bacterial infections in developing countries [1]. Worldwide, helminth infection represents a danger to food security and is a significant issue in livestock production. Infection with whipworms, hookworms, and roundworms can cause helminthiasis. It threatens public health and raises the risk of pneumonia, inflammation, ane-

mia, and malnutrition in developing nations [2]. The World Health Organization states parasitic infections influence more than two billion individuals. Infections with helminths are now understood to contribute to several acute and chronic illnesses in humans and livestock [3].

The effectiveness of medicinal herbs as anthelmintic and antiparasitic agents are studied globally. Parasitic infections in humans and animals have been treated with various medicinal herbs [4]. Drugs called anthelmintics are used to treat illnesses caused by worms, flukes, nematodes, roundworms, tapeworms, and other parasites [5]. In therapeutic settings, plant substances like phytochemicals are essential, and plant substances are used in a conventional medical system to treat infectious diseases. The phytochemical tannin is renowned for its anthelmintic activity, which hinders various biological processes essential to the life cycle of parasitic nematodes [6]. inside the various researchers, we have tried unsuccessfully to investigate the

anthelmintic activity of the conventional polyherbal formulation.

A plant species of the Hymenocallis called Hymenocallis littoralis [Figure 1], also known as the beach spider lily is endemic to warmer coastal regions of Latin America and is extensively cultivated and naturalized in many tropical nations [7]. Plant H. littorals are well-known in pharmacology. Other Hymenocallis species, besides H. littoralis, have also been extensively employed as traditional medicines. A bulbous perennial ornamental plant called "Melongkecil" is Hymenocallis littoralis (Amaryllidaceae). It has historically been utilized in the Philippines as a vulnerability [8]. It is primarily found in Mexico, Central America, the Southern and Eastern United States, and the Northern States of America. Leaves, bulbs, blossoms, roots, and stems are used. The H. littoralis has medicinal benefits like anti-viral, anti-neoplastic, emetic, and anti-wound healing qualities.

Lycorine, littoraline, hippeastrum, lycorenine, tazettine, pretazettine, macronine, homolycorine, lycorine, vittatine, as well as galanthamine are just a few of the compounds that have been discovered in the Hymenocallis littoralis plant. The bulb is the only part of the plant used for wound recovery. Other plant parts used for treating snakebites include root and rhizome extracts used as nasal drops [9]. Extracts of Hymenocallis littoralis have phenolic content arranged in ascending sequence by base, leaves, stem, bulb, flower, and another. Hymenocallis litoralis plant extracts contain flavonoids in the following order: bulb, base, leaves, flower, stem, and another [10].

#### **MATERIALS AND METHODS**

# **Principle**

In just this procedure, primitive hydroethanolic helps in extracting Hymenocallis factors such as physical (20mg/ml, 40mg/ml, 80mg/ml) were compared to the standard Albendazole (20 mg/ml) such as anthelmintic action. This same neurological damage duration and the killing duration of both the meaning and application with each obtain have been documented [11]. Neurological damage has been said to occur because insects didn't resurrect even now in saline solution, and killing had concluded because insects lost their sperm quality while slowly fading like their own body color.

#### **Plant Material**

The plant of Hymenocallis littoralis was collected from Nellore district, Andhra Pradesh, India, in March 2023.

Fresh leaves were collected and washed under running tap liquid, dried, and chopped into small pieces.

This same leaf surface was shade-dried for seven days. The dried leaves were ground into a coarse powder using a high-capacity grinding machine.

## **Preparation of Extract**

The method of separation, like solubilized substance from such a non-soluble residual oil which may have been solid from a liquid, even by remedy with such a solute known as even though separation [12]. This is the most usually employed method for collecting active ingredients that once plant matter. The extract was prepared by using the Soxhlet apparatus. About 40 grams of dosage form had been obtained, as well as the ethanol and water(7:3) at room temperature until the plant's color became pale. The extract obtained was filtered using Whatman filter paper. The filtrate was collected and concentrated at low temperatures on a heating mantle.

# **Experimental Animal**

Indian independent person earthworm [peridia-posthuman (p. post-human)] has been used to research the anthelmintic action of both the organic extracts [13]. Worms with both a distance like 5-6 cm as well a thickness like 0.2-03 cm implemented the whole research, the earthworms acquired strongly resemble tiny intestine roundworm parasitic organisms like individual humans in either anatomical structure or neurologically and, therefore, have been taken into account, such as anthelmintic action.

# Sample Preparation

Obtain for such vitro cell research seems to have been able to prepare even though experiencing concentration levels, like 20mg/ml, 40mg/ml as well as 80mg/ml in 1% def. (n, n-dimethyl formamide) through the saline solution as a vehicular attempt, make the quantity 10 ml. Traditional sterile saline was being used as someone's regulation, but also Albendazole was being used as the quality substance again for research.

## **Anthelmintic Activity**

Anthelmintic research like obtain had been done sometimes when concentration levels 20,40,80 but also 160mg/ml against the Indian earthworm (p. post-human). Besides professing the tactic five bunch-like Indian earthworms, each comprising four earthworms roughly equivalent in size, were used for this research [14]. Three groups, like earthworms, have been evaluated as well, as the extricate of various intensities (20mg/ml, 40mg/ml, and 80mg/ml) one and bunch seem to have been



Figure 1: Hymenocallis Littoralis




Figure 2: Anthelmintic activity carried out on the *hymenocallis littoralis* leaves extract

Table 1: In vitro impact of varying accumulation like hydroethanolic retrieve like
Hymenocallislittorals leaf surface, saline solution, and Albendazole through continued existence
through Indian earthworm

S.NO	GROUP	DRUG (mg/mL)	CONCENTRATIC TIME TAKEN IN MINUTES		
				PARALYSIS	DEATH
1		Saline	-	-	-
2	Standard	Albendazole	20(mg/ml)	$0.47{\pm}0.02$	
3	Test	Hydroalcoholic extract	20(mg/ml)	$2.26 \pm 0.02$	$7.06 \pm 0.03$
			40(mg/ml)	$1.14 \pm 0.02$	$3.37 \pm 0.02$
			80(mg/ml)	$0.22 {\pm} 0.01$	$0.75 {\pm} 0.12$

allowed to treat as well as the 20mg/ml as well as the compared with the standard even though Albendazole one and the bunch was being used as regulation which would be allowed to treat as well as the saline solution. This same anthelmintic forward earthworm has been recognized, as well as the amount of time needed regarding neurological damage and killing documented [15] [Figure 2].

#### RESULTS AND DISCUSSION

The influences of various concentration levels like hydroethanolic removal like Hymenocallislittorals leaf tissue and Albendazole to either heretical posthuman seem to be displayed in Table 1. same significant dose-dependent through arranged neurological damage and death rate appears to have been noticed along the entire planet, clearly indicating allowed to treat with extrication, which would have been mainly in comparison with the Albendazole as just a marketed formulation. This same hydroethanolic extrication sometimes when 20,40,80 mg/ml concentration levels decided to show neurological damage duration as 2.26, 1.14, 0.22 minutes to reach as well as killing period just like 7.06, 3.37, 0.75 min including both. Sometimes when the highest percentage is something that generates neurological damage as well as murder brief moment which would be significant compared as well as Albendazole.

These same albendazole treatment patients sometimes, when intensity 20 mg/ml had shown neurological damage duration of 0.47 min and killing time of 2.51 mins. The traditional sterile saline allowed to treat earthworms has just not decided to show every change in physiological interaction and managed to remain energetic like whole movement pat-

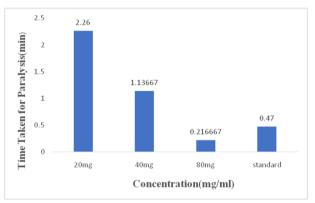


Figure 3: Time taken for paralysis of earthworm due to the effect of the drug and different concentrations of *Hymenocallis littoralis* 

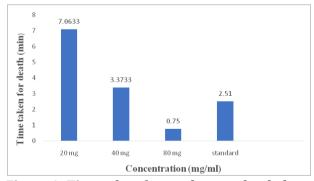


Figure 4: Time taken for earthworm death due to the drug's effect and different concentrations of *Hymenocallis littoralis* 

terns. This completely paralyzed earthworm has not shown motion and remains widely dispersed inside the mainstream press. However, earthworms that also didn't decide to show neurological damage managed to stay militarized as well as lightweight aggregate again and again [Figures 3 and 4].

#### CONCLUSION

This same broad-spectrum antimicrobial exercise, like hydroethanolic extrication of Hymenocallislittorals leaf surface, has been assessed. This same hydroethanolic extract was obtained from the leaf tissue like Hymenocallislittorals had shown antiparasitic interaction sometimes when different concentrations that are between (20mg/ml, 40mg/ml, and 80mg/ml). Sometimes when (80mg/ml) accumulation, the utmost broad-spectrum antimicrobial exercise has been accomplished compared with the solution of known concentration.

#### **ACKNOWLEDGEMENT**

I would like to thank my esteemed Principal Dr. K.Harinadha Baba, Department of Pharmaceutical Analysis, Narayana Pharmacy College, Chinthared-dypalem, SPSR Nellore-524 002, Andhra Pradesh, India.

#### Conflict of interest

The authors declare no conflict of interest, financial or otherwise.

# **Funding Support**

The authors declare that they have no funding for this study.

# **REFERENCES**

- [1] Peter Mark Jourdan, H L Poppy, Alan Lamberton, David G Fenwick, and Addiss. Soiltransmitted helminth infections. *Lancet*, 391:252–265, 2018.
- [2] Jennifer Keiser and Jurg Utzinger. Efficacy of current drugs against soil-transmitted helminth infections: Systematic review and meta-analysis. *JAMA*, 299(16):1937–1948, 2008.
- [3] Chennuri Alekhya, D Yasodamma, and Chaithra. Anthelmintic activity studies on Pheretima posthuma with Cycas beddomei Dyer. leaf, bark, and male cone extracts. *International Journal of Pharma and Bio Sciences*, 4(2):34–38, 2013.
- [4] A Wahid, Mulla, S Varad, Thorat, V Rohan, Kishor B Patil, and Burade. Anthelmintic activity of leaves of Alocasia indica Linn. *International Journal of Pharm Tech Research*, 2(1):26–30, 2010.
- [5] A Dwivedi, Dwivedi, Sitoke, D Patel, and Jhade. Anthelmintic activity of polyherbal preparation. *Ethnobotanical leaflets*, 13:259–262, 2009.

- [6] Sultana Shaikh and Vandana Jain. Development and validation of an RP-HPLC method for the simultaneous determination of curcumin, piperine, and camphor in an ayurvedic formulation. *International Journal of Pharmaceutical Science*, 10(4):115–121, 2018.
- [7] T Suresh, K Velmurugan, P S Mohan, and R Nandhakumar. A Total and Convenient Synthesis of Orixiarine. *International Journal of Organic Chemistry*, 3(1):1142–1142, 2013.
- [8] Piyush Yadav and Rupali Singh. A review on Anthelmintic drugs and their future scope. *International Journal of Pharmacy and Pharmaceutical Sciences*, 3(3):975–1491, 2011.
- [9] J J Vargas-Magana, J Torres-Acosta, A Aguilar-Caballero, C A Sandoval-Castro, H Hoste, and J A Chan-Perez. Anthelmintic activity of acetone water extracts against Haemonchus contort us eggs: Interactions between tannins and other plant secondary compounds. *Veterinary Parasitology*, 206(3-4):322–327, 2014.
- [10] Priyanka Patel, Kayla Ellis, Rajitha Sunkara, Loius Shackelford, Simon Ogutu, Lloyd T Walker, Josh Herring, and Martha Verghese. Development of a Functional Food Product Using Guavas. *Food and Nutrition Sciences*, 7(10):927–937, 2016.
- [11] P Srinu, G V S R Nandini, K Monisha, M B Chandrika, N Jahnavi, and N Sravani. Invitro Anti-Oxidant Activityof ethanolic extract of flowers Hymenocallis littoralis. *Journal of Global Trends in Pharmaceutical Sciences*, 12(2):9411–9417, 2021.
- [12] Bhavani Chai Kian Yew, Jeevandran Balakrishnan, Sreeramanan Sundarasekar, and Subramaniam. The effect of cytokinins on in vitro shoot lengths and multiplication of Hymenocallis littoralis. *Journal Medicine Plants Research*, 4(24):2641–2646, 2010.
- [13] Pinki Jaiswal, Sarang Jadhav, Kaushal Isame, Sunny Gupta, Ms Shubhangi, Dr Kshirsagar, and Smita Takarkhede. The Detail Pharmacognostic Account On Plant Beach Spider Lily (Hymenocallis Littoralis. *International Journal of Innovative Science and Research Technology*, 7(3):548–554, 2022.
- [14] Jeevandran Sundarasekar, Geethaa Sahgal, Ahmad Safiah, Sreeramanan Mubbarakh, and Subramaniam. Potential antioxidant activities of methanolic extracts of Spider lily (Hymenocallis littoralis). *Journal of the American Chemical Society*, 7(5):625–631, 2013.

[15] R Karthikeyan, J Babu, and Chunduru. Antiinflammatory Activity of Ethanolic Extract off Flowers Hymenocallis littoralis (Jacq.) Salisbury. By HRBC Membrane Stabilization Method. *Transbiomedicine*, 7(2):2016–2016.

**Copyright:** This is an open access article distributed under the terms of the Creative Commons Attribution-NonCommercial-ShareAlike 4.0 License, which allows others to remix, tweak, and build upon the work non-commercially, as long as the author is credited and the new creations are licensed under the identical terms.

**Cite this article:** Lalitha Chembeti, Kudipudi Harinadha Baba, Jagadeesh N, Siva Prasad Reddy P, Keerthana S, Amrin Taj SK, Hima Prathyusha T. In-Vitro Anthelmintic Activity of Hydroal-coholic Extract of Leaves of Hemerocallis littoralis. Future J. Pharm. Health. Sci. 2023; 3(3): 257-262.



© 2023 Pharma Springs Publication.